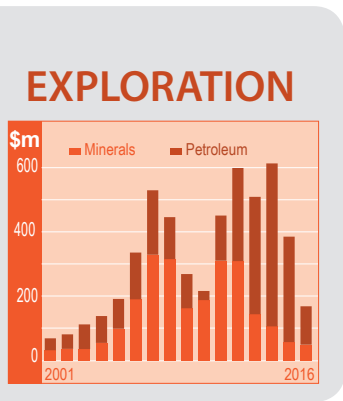


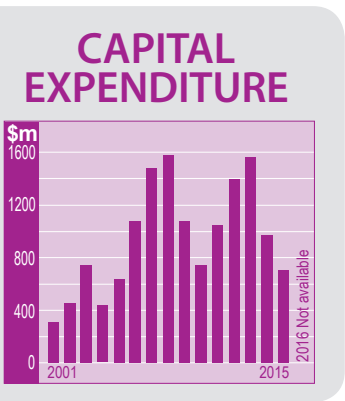


# 2016 Mineral and Petroleum industry indicators

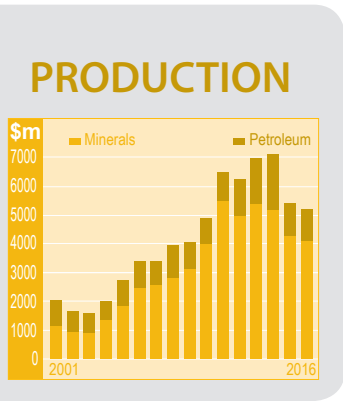
**\$170.2 million**



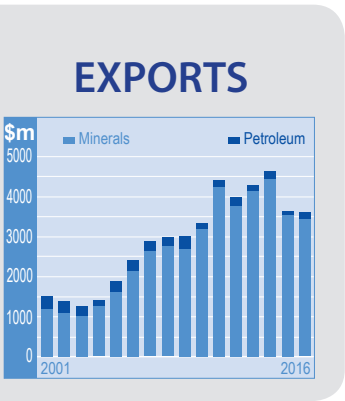
**N/A<sup>‡</sup>**



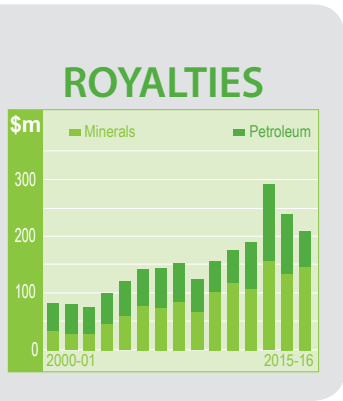
**\$5.2 billion**



**\$3.6 billion**



**\$208 million<sup>†</sup>**



**10 598<sup>#</sup> people**



<sup>†</sup>Data available by financial year only; <sup>‡</sup>2016 data not published by ABS; <sup>#</sup>Feb 2017 ABS figure; graph shows 4 quarter annual average.